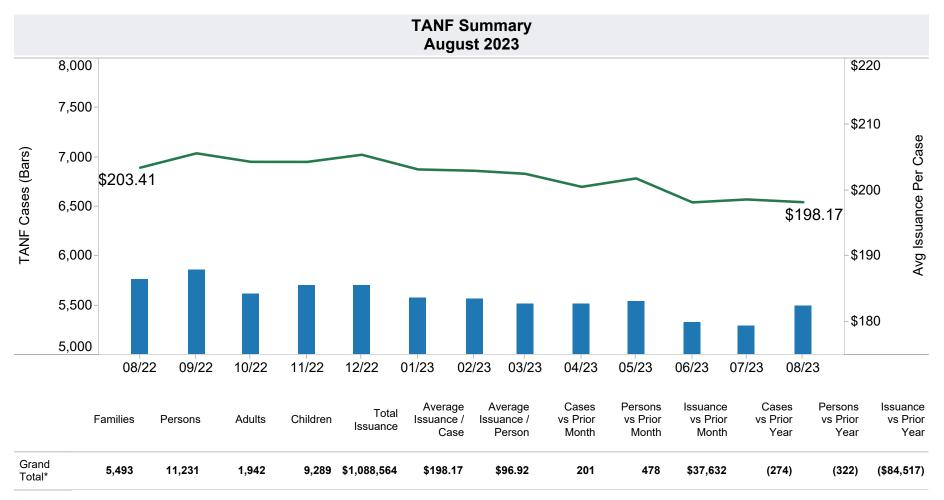


Your Partner For A Stronger Arizona

## Family Assistance Administration STATISTICAL BULLETIN August 2023

<a href="mailto://des.az.gov/reports">https://des.az.gov/reports</a>

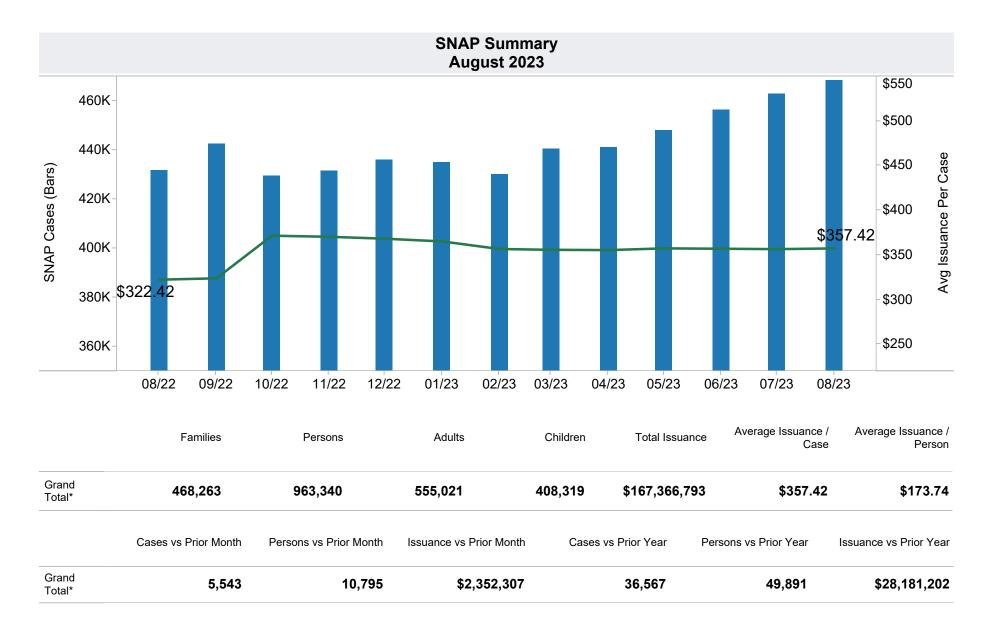


<sup>\*</sup>Includes prior month totals

Excludes	Includes
Cront Diversion totals of 227	TANF Child Only: 3,420 Cases; 5,562 Children; \$668,733
Grant Diversion totals of: 337 Cases; \$250,393	Unemployed Two Parent Program: 80 Cases; 393 Recipients; \$25,025

Tribe	Cases	Recipients	Payments
Норі	38	107	\$8,475
Salt River	33	109	\$10,563
Grand Total	71	216	\$19,038

Tribal



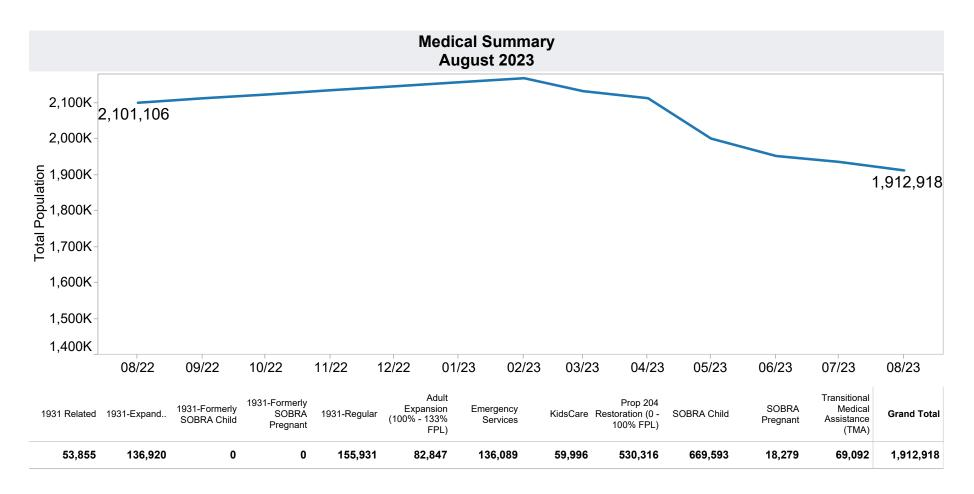
<sup>\*</sup>Includes prior month totals. (2/19 SNAP benefits paid out in 1/19 are included in 2/19 numbers.)

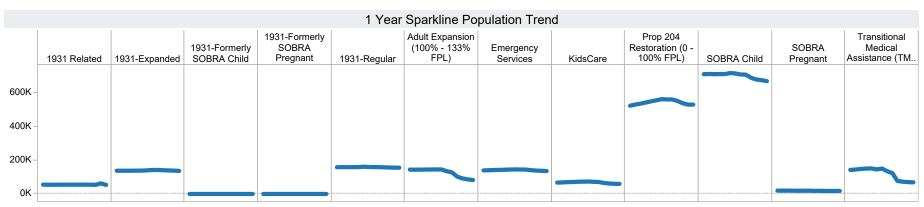
FF Coronavirus Response Act - H.R. 6201 adjustments:

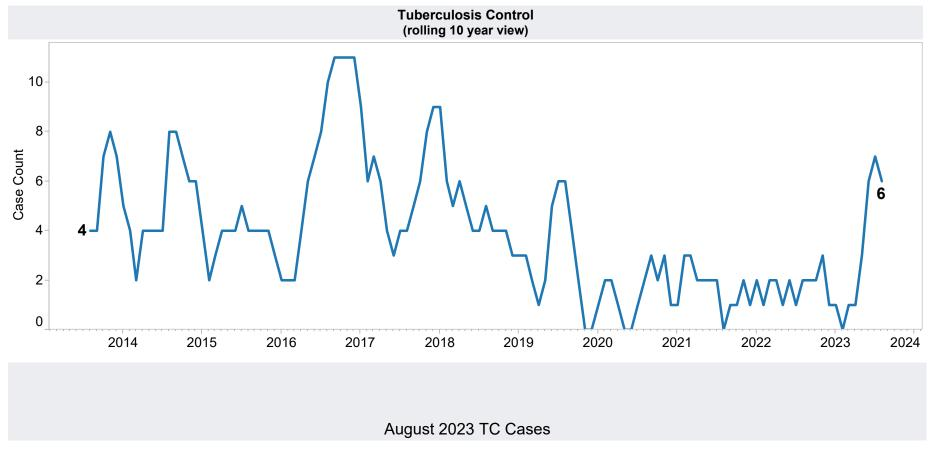
<sup>-</sup> Includes: The increase in Total Issuance and Average Issuance per Case in October 2022 is due to Cost-of-Living Adjustment.

<sup>-</sup> Excludes: P-EBT (Pandemic School Meals Replacement and Child Care Replacement) Program benefits are not SNAP benefits and are excluded. \$38,382,120 issued, 319,851 families, and 323,163 children for this month. P-EBT families also receiving SNAP are included in families, persons, and children, but benefits issued are excluded.

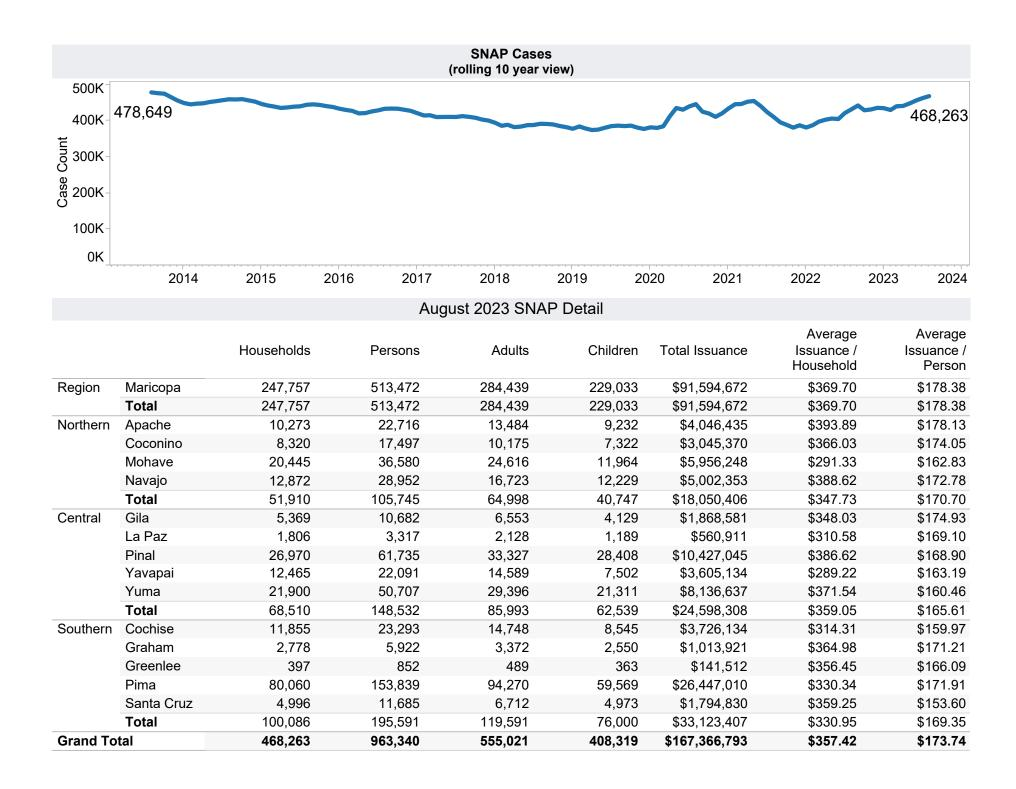
<sup>-</sup> On 6/19/2023, DBME started receiving claims for replacement of stolen benefits as a result of electronic theft, known as EBT Skimming. Between 8/1/2023 and 8/31/2023, 169 SNAP claims were approved for an issued amount of \$80,658.

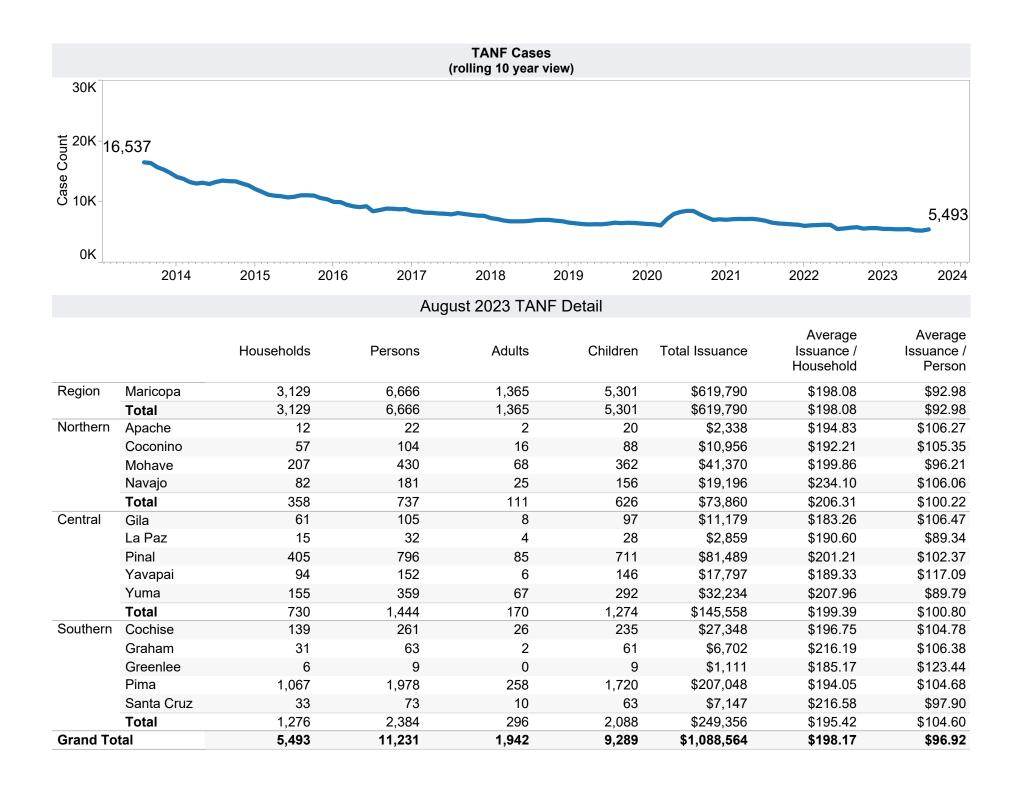






	Families	Persons	Total Payments	Cases vs Prior Month	Persons vs Prior Month	Payments vs Prior Month	Cases vs Prior Year	Persons vs Prior Year	Payments vs Prior Year
_	6	6	\$778	(1)	(1)	(\$73)	4	4	\$625





**TANF Cash Assistance Grant Diversions** 

	Households	Households Received Cash Assistance	% Households Received Cash Assistance
Month	Received Diversion Payment	Within 180 days (1)	Within 180 days (1)
Jul-2016	891	61	6.8%
Aug-2016	981	79	8.1%
Sep-2016	880	69	7.8%
Oct-2016	803	71	8.8%
Nov-2016	693	78 57	11.3%
Dec-2016 Jan-2017	752 621	57 61	7.6% 9.8%
Feb-2017	517	43	9.8% 8.3%
Mar-2017	581	50	8.6%
Apr-2017	661	57	8.6%
May-2017	749	81	10.8%
Jun-2017	762	69	9.1%
Jul-2017	803	55	6.8%
Aug-2017	901	48	5.3%
Sep-2017	797	52	6.5%
Oct-2017	726	47	6.5%
Nov-2017	648	35	5.4%
Dec-2017	721	51	7.1%
Jan-2018	526	54	10.3%
Feb-2018	469	40	8.5%
Mar-2018	463	37	8.0%
Apr-2018	579	61	10.5%
May-2018	579	40	6.9%
Jun-2018	655	53	8.1%
Jul-2018	674	47	7.0%
Aug-2018	773	47	6.1%
Sep-2018	678	36	5.3%
Oct-2018	618	37	6.0%
Nov-2018	617	43	7.0%
Dec-2018	554	56	10.1%
Jan-2019 Feb-2019	485 374	32 26	6.6% 7.0%
Mar-2019	392	32	8.2%
Apr-2019	553	47	8.5%
May-2019	610	46	7.5%
Jun-2019	645	47	7.3%
	656	40	
Jul-2019	710	46	6.1% 6.5%
Aug-2019 Sep-2019	602	32	5.3%
Oct-2019	624	41	6.6%
Nov-2019	535	33	6.2%
Dec-2019	558	42	7.5%
Jan-2020	495	43	8.7%
Feb-2020	454	33	7.3%
Mar-2020	358	24	6.7%
Apr-2020	565	33	5.8%
May-2020	386	25	6.5%
Jun-2020	197	18	9.1%
Jul-2020	166	15	9.0%
Aug-2020	250	22	8.8%
Sep-2020	294	24	8.2%
Oct-2020	387	22	5.7%
Nov-2020	384	27	7.0%
Dec-2020	360	19	5.3%
Jan-2021	259 228	18 8	6.9%
Feb-2021 Mar-2021	228 166	8 13	3.5% 7.8%
Mar-2021 Apr-2021	146	4	7.8% 2.7%
May-2021	175	9	5.1%
Jun-2021	196	10	5.1%
Jul-2021	199	13	6.5%
Aug-2021	197	15	7.6%
Sep-2021	229	18	7.9%
Oct-2021	233	17	7.3%
Nov-2021	190	14	7.4%
Dec-2021	294	22	7.5%
Jan-2022	213	16	7.5%
Feb-2022	242	26	10.7%
Mar-2022	173 194	15 13	8.7% 6.7%
Apr-2022 May-2022	194 239	13 14	6.7% 5.9%
May-2022 Jun-2022	239	8	3.7%
Jul-2022 Jul-2022	227	16	7.0%
Aug-2022	292	19	6.5%
Sep-2022	311	22	7.1%
Oct-2022	229	13	5.7%
Nov-2022	239	14	5.9%
Dec-2022	260	19	7.3%
Jan-2023	238	18	7.6%
Feb-2023	236	20	8.5%
Mar-2023	197		
4 2022	266		
Apr-2023			
May-2023	308		
_			

Note:

1. Updates are provided based on a 180-day lag